COVID-19 Support Schemes

Employment Wage Subsidy Scheme (EWSS)
COVID Restrictions Support Scheme (CRSS)
Temporary Acceleration of Loss Relief

Preliminary Statistics

(as at 24 March 2022)

These statistics are provisional and will be revised



Employment Wage Subsidy Scheme (EWSS)

The EWSS is an economy-wide enterprise support. The Scheme provides a subsidy to qualifying employers based on the numbers of eligible employees on the employer's payroll. EWSS replaced the Temporary Wage Subsidy Scheme (TWSS) from 1 September 2020. The TWSS and the EWSS are operated by Revenue through the payroll system. EWSS payments are paid following the receipt of a payroll submission containing an EWSS claim and provide a significant positive cashflow boost for businesses.

There are **22,500** employers currently registered with Revenue for EWSS.

EWSS Table 1: Payments Processed by Revenue

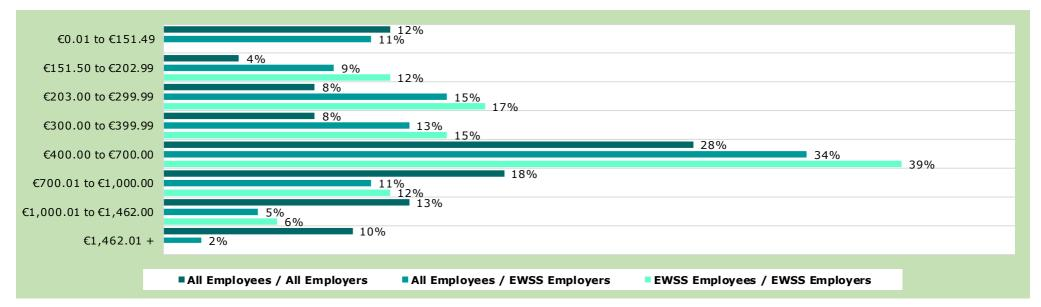
Claim Month	EWSS Payments	PRSI Forgone**	Employers	Employees
July/August 2020*	€34.7m	€7.3m	6,400	31,100
September	€256.0m	€60.9m	33,600	343,100
October	€353.8m	€64.5m	35,700	341,000
November	€334.5m	€51.6m	30,800	266,600
December	€406.8m	€62.3m	32,600	317,200
January 2021	€397.5m	€60.8m	36,700	344,200
February	€381.0m	€58.8m	35,800	303,800
March	€390.8m	€60.6m	35,600	301,700
April	€408.2m	€63.1m	34,700	296,900
May	€362.8m	€55.5m	35,100	301,000
June	€413.6m	€62.1m	34,600	344,400
July	€450.7m	€65.6m	31,900	342,000
August	€388.7m	€56.7m	28,800	320,900
September	€391.1m	€57.3m	27,500	312,000
October	€363.9m	€52.8m	26,100	291,700
November	€336.1m	€49.2m	24,800	283,800
December	€375.1m	€55.2m	24,100	280,900
January 2022	€306.3m	€44.5m	23,200	266,900
February	€222.7m	€44.2m	22,000	257,600
March (to date)	€75.7m	€0.0m	16,800	210,400
All Months	€6,650m	€1,033m	51,900	725,100

^{*}EWSS claims for July/August 2020 in respect of newly or seasonally hired employees who were ineligible for the TWSS; **Employer PRSI forgone due to the reduced rate of PRSI on wages paid which are eligible for EWSS (until 1 March 2022).



EWSS Table 2: Employee Incomes in February

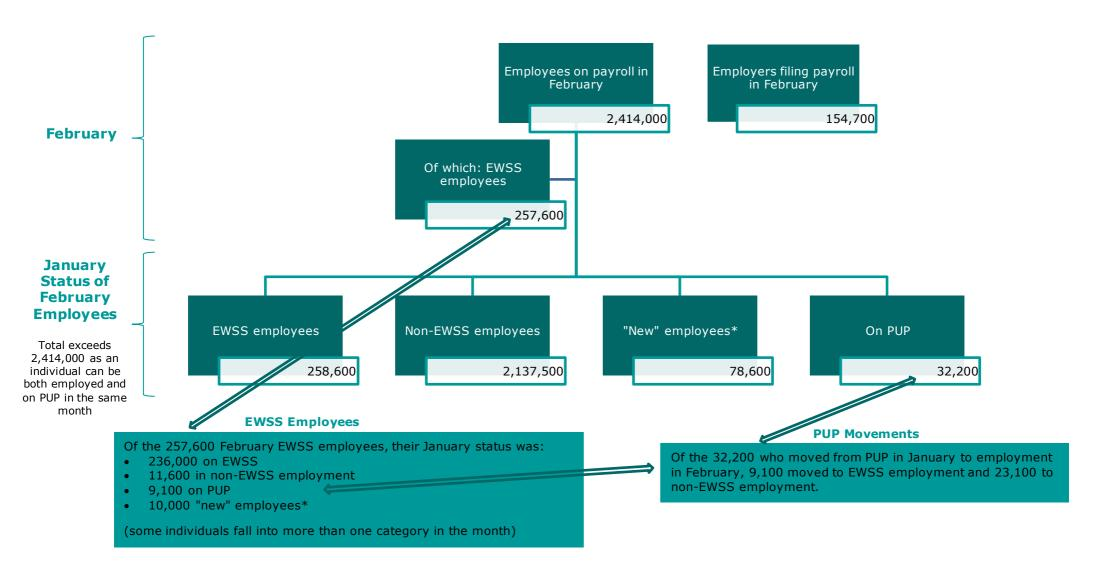
Gross Weekly Pay	All Employees / All Employers	All Employees / EWSS Employers	EWSS Employees / EWSS Employers
€0.01 to €151.49	12%	11%	
€151.50 to €202.99	4%	9%	12%
€203.00 to €299.99	8%	15%	17%
€300.00 to €399.99	8%	13%	15%
€400.00 to €700.00	28%	34%	39%
€700.01 to €1,000.00	18%	11%	12%
€1,000.01 to €1,462.00	13%	5%	6%
€1,462.01+	10%	2%	
All Ranges	100%	100%	100%
	2.86m employments	324,000 employments	261,100 employments



Note: Employees include persons in receipts of occupational pensions.



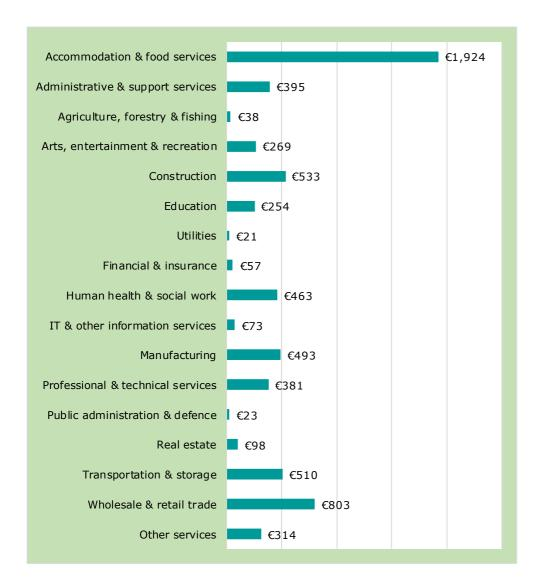
EWSS Table 3: Employee Movements**

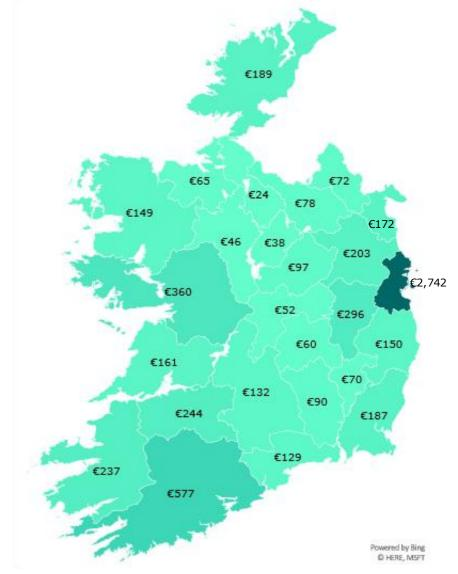


^{*}Employee did not appear on payslips in January; **Employee numbers in this table exclude persons in receipts of occupational pensions.



EWSS Table 4: Subsidy Payments by County and by Sector All Months (all amounts in € millions)





Amounts cover all EWSS months including March to date.



COVID Restrictions Support Scheme (CRSS)

The CRSS is aimed at businesses impacted by COVID-19 restrictions. Under the CRSS, a qualifying person who carries on a business activity that is significantly restricted from operating by COVID-19 related restrictions can make a claim to Revenue for a payment, subject to a maximum of $\[\in \]$ 5,000, for each week that it is affected by the restrictions. Payment will be made generally within 3 days of the submission of a qualifying claim.

Additional CRSS payment for businesses applied during the Christmas 2020 period for the weeks beginning 21 December 2020, 28 December 2020 and 4 January 2021, and provided double the amount of the weekly CRSS support payment, subject to the statutory maximum payment of €5,000 per week.

From 10 May 2021 businesses resuming trading activities could claim enhanced "restart" payments to assist them with the additional costs of reopening. 17,400 premises claimed for restart payments totalling €73 million in this period.

Businesses impacted by public health restrictions that came into effect on 20 December 2021 are regarded as being significantly restricted from operating for the purposes of the CRSS and a qualifying person who carries on such a business is eligible to make a claim for payment under the Scheme. So far in this period, 1,100 premises have claimed for restart payments totalling epsilon 1.9 million.

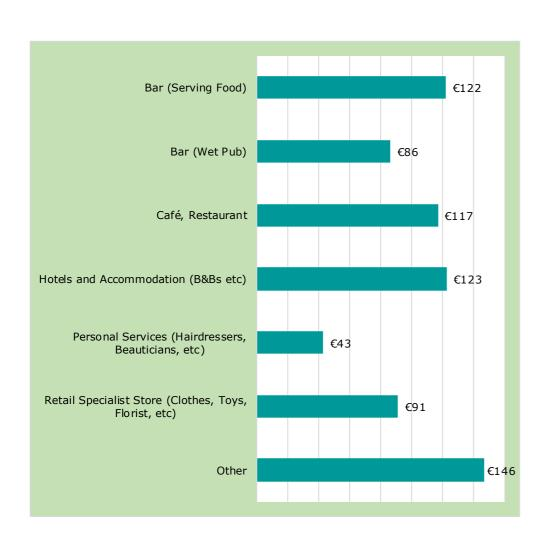
CRSS Table 1: Payment Claims by Period

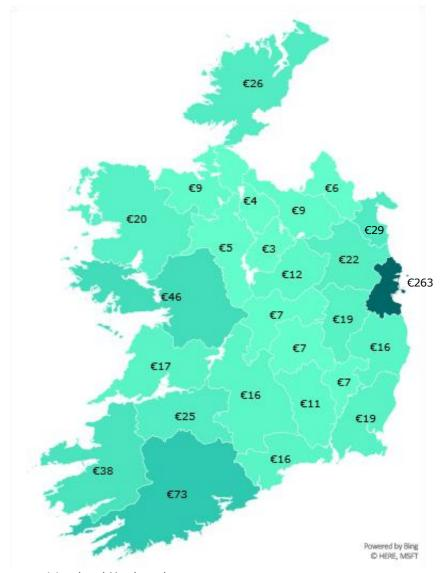
Claim Week Start Date*	Claimed Amount**	Premises Claiming
Up to 21 December 2020	€155.9m	19,800
21 December / 28 December / 4 January 2021	€101.7m	19,300
11 January to 3 May 2021	€294.9m	24,200
10 May to 13 December 2021	€151.6m	19,900
20 December 2021 onwards	€23.1m	3,700
All Claim Periods	€727m	25,700

Payments are 85% to Corporation Tax registered businesses and 15% Income Tax to registered businesses; *A claim period can be up to a maximum of 3 weeks; **Claimed Amounts include "restart" payments.



CRSS Table 2: Payment Claims by County and by Sector (all amounts in € millions) – All Claim Periods





Amounts cover all CRSS months including February provisional and March to date.



Temporary Acceleration of Loss Relief

Section 11 of the Financial Provisions (Covid-19) (No. 2) Act 2020 introduced section 396D of the Taxes Consolidation Act 1997. Section 396D provides for a temporary acceleration of Corporation Tax loss relief for accounting periods affected by the COVID-19 pandemic and related restrictions. It allows companies to estimate their trading losses for certain accounting periods and to carry back up to 50% of those losses against chargeable profits of the preceding accounting period on an accelerated basis.

Accelerated Loss Relief Table 1: Companies

Company Type	Year*	Number of Claims	Amount of Loss Claimed	Median Claim	Tax Cost
Companies with	2019	241	€478.7m	€57,947	€59.8m
trading profits	2020	90	€89.4m	€24,067	€11.2m
Companies with	2019	28	€2.6m	€22,004	€0.6m
excepted trades	2020	22	€1.2m	€21,318	€0.2m
All Claimants	2019	269	€481m		€60m
	2020	112	€ 91m		€11m

Data to end January 2022; * "2019" data reflect 2020 losses carried back against 2019 profits, "2020" data reflect 2021 losses carried back against 2020 profits; figures will be updated when further returns are available for analysis.

Section 10 of the Financial Provisions (Covid-19) (No. 2) Act 2020 provides for temporary Income Tax measures to assist self-employed individuals who have been adversely impacted by the COVID-19 restrictions.

Self-employed individuals can claim to have their losses and certain unused capital allowances carried back and deducted from their profits for the preceding tax year of assessment, thus reducing the amount of Income Tax payable on those profits. A \leq 25,000 limit on the total amount that may be carried back applies. An acceleration of this relief allows self-employed individuals to make interim claims based on the estimated amount of relief available to them.

Accelerated Loss Relief Table 2: Self-Employed Individuals

Claim Type	Year**	Number of Claims	Amount Claimed
Losses	2019	340	€3.41m
Losses	2020	47	€0.48m
Capital allowances	2019	138	€0.66m
Capital allowances	2020	16	€0.08m
All Claims mtax	2019	378	€4.1m
All Claimants*	2020	49	€0.6m

Data to end January 2022. *Some taxpayers claim both Losses and Capital Allowances; ** "2019" data reflect 2020 losses carried back against 2019 profits, "2020" data reflect 2021 losses carried back against 2020 profits; figures will be updated when further returns are available for analysis.



Further Information

Information on the operation of the COVID-19 support schemes are available on www.revenue.ie.

Queries of a statistical nature in relation to the Schemes can be sent to statistics@revenue.ie. Media queries should be directed to revpress@revenue.ie in the first instance.

Weekly statistics updates on COVID-19 support schemes are available here.

Revenue published weekly statistics on TWSS employers and employees for the duration of the Scheme as well as a comprehensive statistical overview of the TWSS now that payslips for the relevant period are finalised (here, excel version here). The Central Statistics Office (CSO) also published information on TWSS recipients by age, gender, location and sector (here). The CSO is publishing monthly estimates of the number of persons being directly supported by the EWSS, included in the Live Register release (here).

